

# State Report Card 2017 - 2018

For more detailed information, please visit <a href="https://msrc.mdek12.org">https://msrc.mdek12.org</a>.





359 N West St Jackson, MS 39201

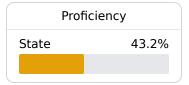


Dr. Carey M. Wright

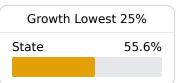
# **School Accountability Grade Components**

Mississippi's accountability system assigns "A" through "F" letter grades for schools and districts. Grades are based on student achievement, student growth, student participation in testing, and other academic measures.

Measurements of student performance on the statewide math assessment.



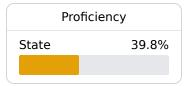


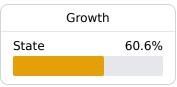


#### **English**

State

Measurements of student performance on the statewide English language arts (ELA) assessment.







#### Other Measures

Other measurements of student performance that factor into the accountability grade.

State

Science Proficiency

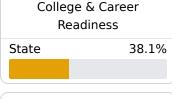
64.5%

State	53.9%
Accele	eration

58.2%

US History Proficiency

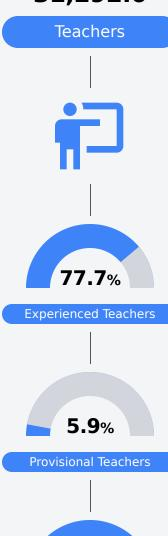


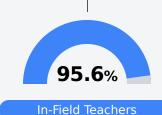




## **Teacher Data**

31,292.0







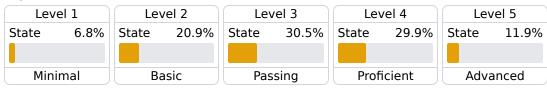
# Mississippi

## **Detailed Assessment and Other Data**

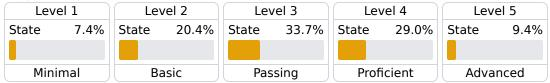
#### **Student Performance**

The following information shows each level of student performance on statewide assessments.

#### Math



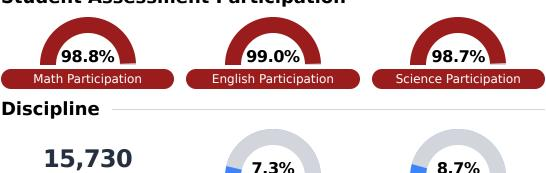
#### **English**



#### **Science**

Level 1		Level 2		Level 3		Level 4	
State	13.6%	State	24.0%	State	20.7%	State	20.7%
Minimal Basic		sic	Proficient		Advanced		

## **Student Assessment Participation**



Incidents of Violence In-So

In-School Suspension

Out-of-School Suspension

<5%

**Expulsions** 

School-Based Arrests \*

<5%

<5%

Referred to Law Enforcement \*

\* Source: 2015-2016 Civil Rights Data Collection

#### **Other Data**



**16.9** %

Chronic Absenteeism



\$8,501.00

Per-Pupil Expenditure



**67.1** 9

Post-Secondary Enrollment



39.7%

Advanced Course Participation

